

Technical Bulletin

Bulletin Number: 451 Revision Number: R-21
Release Date: October 14, 1992 Revision Date: October 5, 1999

SUBJECT: MISCELLANEOUS WORLDWIDE PLASTIC BOTTLE SHIMMING IN T-MODEL

VENDERS


MODELS AFFECTED: All T-Model Venders.

REASON: To provide the shimming and set-up for various plastic bottles used Worldwide.

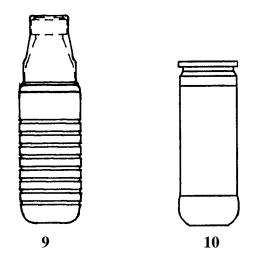
BULLETIN INDEX

A)	Package Shape Illustrations	Page 2
B)	Package Dimensions	Pages 3 & 4
C)	Part Illustrations	Page 5
D)	Chute Liner Extension Installation	Page 6
E)	Bottle Neck Support Installation	Page 7
F)	Column Wall Kit Installation Instructions	Page 8
G)	Extended Discharge Member	Page 9
H)	Shimming and Set-Up Chart for Pre-Series 90 T-Models	Pages A1 & A2
I)	Individual Column Set-Up & Shimming for Pre-Series 90 T-Models	Pages B1 thru B5
J)	Shimming and Set-Up Chart for Series 90 T-Models	Pages C1 thru C6
K)	Individual Column Set-Up & Shimming for T-Models	Pages D1 thru D18

PACKAGE SHAPE ILLUSTRATIONS



11



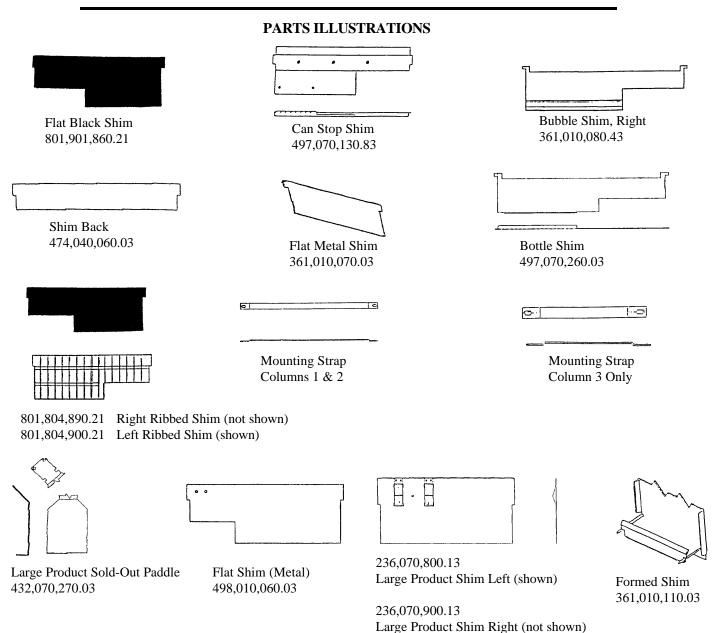
PACKAGE DIMENSIONS

D 1.1	Package	Country/	G1		eight		ineter
Description	Size	Township	Shape		es (mm)		es (mm)
Glaciar Water	16 oz.	Argentina	1	7.16"	(181.6)		(71.9)
Coca-Cola Contour	500 ml	Australia	2	8.86"		2.66"	(67.6)
Coca-Cola Contour	600 ml	Australia	2	9.53"	(242.1)		(72.6)
Mount Franklin	500 ml	Australia	1	7.16"	(181.9)		(71.1)
Multi-Brand	600 ml	Australia	4	9.41"		2.86"	(72.6)
Pepsi-Cola "Swirl"	600 ml	Australia	1	8.99"	(228.3)		(71.6)
Sprite	600 ml	Australia	2	9.54"	(242.3)		(72.4)
Straight Bottle	500 ml	Australia	4	8.69"	(220.7)		(67.6)
Diet Sprite	16 oz.	Barbados	1	6.77"	` ,	2.85"	(72.4)
Tennis Ball Canister	3 Pack	Canada	10	8.40"	(213.4)		(78)
Naya Water	12 oz.	Canada	3	6.53"	(165.9)		(62.5)
Naya Water	16.9 oz.	Canada	3	8.56"	(217.4)		(62.2)
Pepsi-Cola	473 ml	Costa Rica	1	7.21"	(183.1)		(74.2)
Evian Water	330ml/11.2oz	France	3	6.35"	(161.3)	2.39"	(60.7)
Evian Water	50 cl	France	3	8.82"	(224)	2.45"	(62.2)
Tennis Ball Canister	3 Pack	Mexico	10	8.40"	(213.4)	3.07"	(78)
Pureza Aga Water	355 ml	Mexico	3	7.10"	(180.3)	2.26"	(57.4)
Coca-Cola Contour	500 ml	Norway	2	9.08"	(230.6)	2.53"	(64.3)
All Sport	500 ml	Puerto Rico	8	6.70"	(170.2)	2.88"	(73.2)
Coca-Cola Contour	500 ml	Spain	2	9.08"	(230.6)	2.53"	(64.3)
Coca-Cola	1 Liter	Spain	4	10.92"	(277.4)	3.20"	(81.3)
Coca-Cola Contour	500 ml	United Kingdom	2	8.93"	(226.8)	2.57"	(65.3)
All Sport	16 oz.	United States	5	7.02"	(178.3)	2.82"	(71.6)
All Sport	20 oz.	United States	5	8.18"	(207.8)	2.88"	(73.2)
Aquafina Water (Wide Mouth)	20 oz.	United States	1	8.63"	(219.2)	2.86"	(72.6)
Arrowhead Water	16.9 oz.	United States	3	8.00"	(203.2)	2.51"	(63.8)
Avalon Water	16.9 oz.	United States	3	8.52"	(216.4)	2.45"	(62.2)
Balsams Water	16 oz.	United States	6	7.25"	(184.2)	2.64"	(67)
Calistoga Water	16.9 oz.	United States	3	8.00"	(203.2)	2.51"	(63.8)
Castle Springs Water	12 oz.	United States	3	7.08"	(179.8)	2.32"	(58.9)
Castle Springs Water	16.9 oz.	United States	3	7.97"	(202.4)	2.63"	(66.8)
Coca-Cola	16 oz.	United States	1	7.2"	(182.9)	2.88"	(73.2)
Coca-Cola Contour	20 oz.	United States	2	9.03"	(229.4)	2.86"	(72.6)
Coca-Cola Contour	1 Liter	United States	2	10.51"	(267)	3.44"	(87.4)
Coca-Cola Straight Wall (5 foot)	20 oz.	United States	1	8.0"	(203.2)	2.99"	(75.9)
Crystal Light	16 oz.	United States	3	7.94"	(201.7)	2.55"	(64.8)
Deer Park Water	16.9 oz.	United States	3	8"	(203.2)	2.51"	(63.8)
Dr. Pepper (Angle) Bottle	20 oz.	United States	11	9.03"	(229.4)		(73.4)
Dr. Pepper (Straight Wall)	20 oz.	United States	1	8.15"		2.86"	(72.6)
Evian Water	330ml/11.2oz	United States	3	6.35"	(161.3)		(60.7)
Evian Water	16.9 oz.	United States	3	8.74"		2.42"	(61.5)

PACKAGE DIMENSIONS

Description	Package Size	Country/ Township	Shape		eight es (mm)	Diameter Inches (mm)	
Gatorade	20 oz.	United States	7	7.76"	(197.1)		(72.6)
Glenn Falls Water	16 oz.	United States	3	8.10"	(205.7)	2.49"	(63.2)
Hinkley & Schmitt Water	16.9 oz.	United States	1	8.06"	(204.7)	2.54"	(64.5)
Ice Mountain Water	16.9 oz.	United States	3	8.00"	(203.2)	2.51"	(63.8)
LaCroix Water	16.9 oz.	United States	3	8.05"	(204.5)	2.59"	(65.8)
Mistic "Sport Cap"	20 oz.	United States	7	9.24"	(234.7)	2.81"	(71.4)
Mountain Valley Water	12 oz.	United States	3	7.26"	(184.4)	2.31"	(58.7)
Mountain Valley Water	16.9 oz.	United States	3	8.15"	(207)	2.60"	(66)
Mt. Shasta	20 oz.	United States	1	8.0"	(203.2)	2.89"	(73.4)
Ozarka Water	16.9 oz.	United States	3	8.00"	(203.2)	2.51"	(63.8)
Pepsi-Cola (4 foot bottom)	16 oz.	Bennettsville, SC	1	6.88"	(174.8)	2.87"	(72.9)
Pepsi-Cola	16 oz.	Lewiston, ID	1	6.85"	(174)	2.88"	(73.2)
Pepsi-Cola	16 oz.	Washington State	1	6.94"	(176.3)	2.81"	(71.4)
Pepsi-Cola Fastbreak	20 oz.	United States	1	8.54"	(216.9)	2.90"	(73.7)
Pepsi-Cola Fastbreak	20 oz.	Birmingham, AL	1	9.08"	(230.6)	2.67"	(67.8)
Pepsi-Cola Quick Slam	20 oz.	United States	1	8.60"	(218.4)	2.89"	(73.4)
Pepsi-Cola Quick Slam (wide mouth)	20 oz.	United States	1	8.79"	(223.3)	2.88"	(73.2)
Pepsi-Cola (3 foot bottom)	20 oz.	Goldsboro, NC	1	8.05"	(204.5)	2.93"	(74.4)
Pepsi Straight Wall (5 foot)	20 oz.	United States	1	8.0"	(203.2)	2.99"	(75.9)
Pepsi-Cola (Wide Mouth)	1 Liter	United States	11	10.02"	(254.5)	3.29"	(83.6)
Poland Spring Water	12 oz.	United States	3	7.07"	(179.6)	2.32"	(58.9)
Poland Spring Water	16.9 oz.	United States	3	7.94"	201.7)	2.63"	(66.8)
Poland Spring Water	490 ml	United States	3	7.82"	(198.6)	2.55"	(64.8)
Powerade	20 oz.	United States	7	7.74"	(196.6)	2.86"	(72.6)
Pure American "Sport Cap"	16.9 oz.	United States	7	8.31"	(211.1)	2.98"	(95.7)
Sprite	20 oz.	United States	1	9.06"	(230.1)	2.89"	(73.4)
Sprite	1Liter	United States	1	9.60"	(243.8)	3.47"	(88.14)
Straight Wall Bottle	20 oz.	United States	1	8.22"	(208.8)	2.84"	(72.2)
Surge	20 oz.	United States	2	9.03"	(229.4)	2.90"	(73.7)
Vermont Pure Water	16.9 oz.	United States	3	8.10"	(205.7)	2.52"	(64)
VeryFine Chillers	16 oz.	United States	7	7.19"	(182.6)	2.75"	(69.9)
Zephyrhills Water	16.9 oz.	United States	3	7.82"	(198.6)	2.55"	(64.8)
Zephyrhills Water "Sport Cap"	24 oz.	United States	1	9.92"	(252)	2.85"	(72.4)

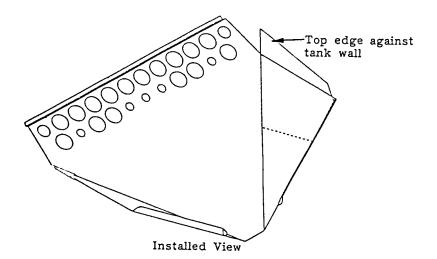
- 1. Where the symbols *, + and @ are used refer to the following: (Use plastic tubes only where called out.)
 - * Where the symbol * appears on the shim chart, place the 10-3/4 long (9/32"ID, 3/8"OD) yellow plastic tube over the rod.
 - + Where the symbol + appears on the shim chart, place the 10-3/4 long (9/32"ID, 7/16"OD) red plastic tube over the rod.
 - Where the symbol @ appears on the shim chart, place the 10-3/4 long (9/32"ID, 17/32"OD) white plastic tube over the rod.
- 2. Where **REAR A/FRONT C** appears on the shim chart, this means the rod is installed (spring end first) in hole "A" at the rear of the rotor and the front end of the same rod is installed in hole "C".

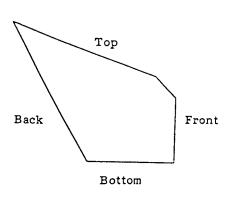


CHUTE LINER EXTENSION (498,010,05x.x3) FOR T-MODEL VENDERS

To install:

- 1. The chute liner extension will be positioned between the chute liner and the can/bottle chute (metal).
- 2. The chute liner and the can/bottle chute must be dry and clean for installation.
- 3. Before removing tape backing, place the chute liner extension in position to get an idea of how it will mount.
- 4. Remove chute liner extension.
- 5. Remove the tape backing from the tape on both sides of the chute liner extension.
- 6. Lift the can/bottle chute liner so the chute liner extension can be put in position.
- 7. Place chute liner extension in position so the top edge is against the vender tank wall.
- 8. Lay the chute liner extension in position on the can/bottle chute.
- 9. Let the can/bottle chute liner down so it rests on the chute liner extension.
- 10. Look and ensure the chute liner extension is in the position required.
- 11. Press the can/bottle chute liner against the can/bottle chute so the tape on both sides of the chute liner extension sticks to the liner chute.
- 12. Repeat steps 1 through 10 for opposite side.

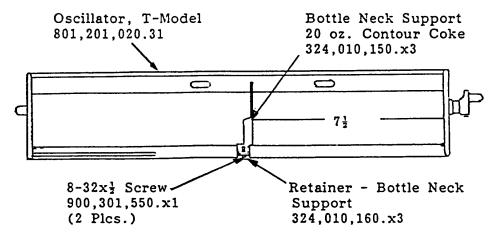




BOTTLE NECK SUPPORT INSTALLATION:

- 1. Unplug the vender.
- 2. Remove the can retainers from the oscillators.
- 3. Install the bottle neck support using figure 1.
- 4. Secure bottle neck support with two #8-32 x 1/2 sems screws.
- 5. Load the bottles cap to cap.

Important: Always load the front bottle first, then the rear bottle, so the caps overlap with the rear bottle's cap on top as shown in figures 3 or 4.



Oscillator with Bottle Neck Support Figure 1

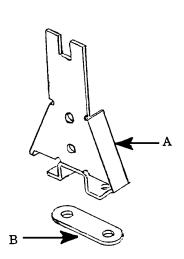


Figure 2
A) Bottle Neck Support
Part #324,010,15x.x3

B) Bottle Neck Support Retainer Part #324,010,16x.x3

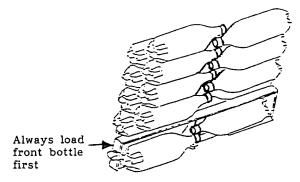


Figure 3

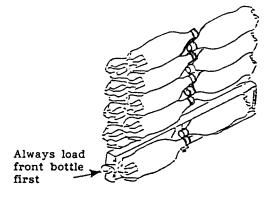


Figure 4

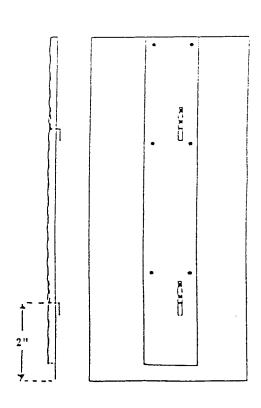
INSTALLATION OF COLUMN WALL KIT:

NARROW COLUMNS

- 1. Unplug the vender.
- 2. Remove any existing shims.
- 3. Move the rear spacers to the rear of each column.
- 4. Remove the center tie bar.
- 5. Take the narrow column wall kit and locate the "clips" which are welded to the back side of the wall. See figure below.
- 6. Place the narrow kit wall in the column so the "clips" are towards the right column wall.
- 7. Align the "clips" with the existing slots in the right side stack wall.

Note: There are two (2) upper and two (2) lower slots in each stack wall. Use the lower slots at each location.

- 8. Press the wall in position an ensure the "clips" are seated in the slots.
- 9. Set the rear spacer in the proper position.
- 10. Reinstall the center tie bar removed in step 4.
- 11. If using a Pre-Series 90 T-Model vender, go to step 14.
- 12. Remove existing sold out paddle.
- 13. Install new sold out paddle (part #432,070,17x.x3) in Series 90 venders.
- 14. Set the cams in the proper position.
- 15. Load the product and test for proper vending.



EXTENDED DISCHARGE MEMBER INSTRUCTIONS:

- 1. Remove the nuts and bolts securing the discharge member to the delivery port.
- 2. Remove existing discharge member.
- 3. Install extended discharge member so holes B & D (see figure 1A or 1B) line up with the back holes in the delivery port (see figure 2).
- 4. Figure 2 shows what the set-up should now look like.
- 5. Secure with the nuts and bolts removed in step 1.

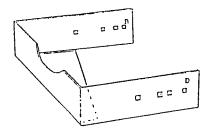


Figure 1A
Extended Discharge Member Narrow
493,051,100.04

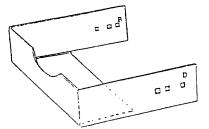


Figure 1B
Extended Discharge Member Wide

491,051,700.04 - for wide Coke Landscape, Pepsi Magnum Circular, & Generic Circular Venders

491,051,900.04 - for All Full Length Sign Flat & Display Venders

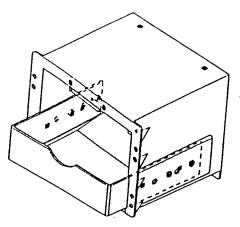


Figure 2

BOTTLE DIVIDER ASSEMBLY INSTALLATION:

NARROW COLUMN

Note: Only use bottle divider assembly with packages recommended by Dixie-Narco.

Parts needed per Narrow Column:

1 - see list Assy., Bottle Divider 609,072,30x.x3 501 "T" Models 609,072,40x.x3 600 "T" Models

To load package if column is sold-out:

- 1. Unhook spring clip ends "A" and "B" and remove Bottle Divider Assembly.
- 2. Load all the rear bottles with caps to the rear.
- 3. Hang Bottle Divider Assembly in position.
 - A. Place Bottle Divider Assembly in position with area "D" (see figure 1) towards the front as shown.
 - B. Spring clip end "A" (see figure 1) goes in the center hole "C" at the top of the narrow column wall on the left (see figure 2).
 - C. Spring clip end "B" (see figure 1) goes in the center hole at the top of the narrow column wall on the right (see figure 2).
- 4. Load all front bottles with caps to the rear.
- 5. Ensure gate strips are open.

To load package if column is partially full:

- Unhook spring clip ends "A" and "B" (see figure 1) of Bottle Divider Assembly and lay bottle divider on top of the front bottles.

 Important: Do not remove Bottle Divider Assembly from between packages still in column.
- 2. Load all rear bottles with caps to the rear.
- 3. Hang Bottle Divider Assembly in position.
 - A. Place the Bottle Divider Assembly in position as shown.
 - B. Spring clip end "A" (see figure 1) goes in the center hole at the top of the narrow column wall on the left (see figure 2).
 - C. Spring clip end "B" (see figure 1) goes in the center hole at the top of the narrow column wall on the right (see figure 2.)
- 4. Load all front bottles with caps to the rear.
- 5. Ensure gate strips are open.




Figure 1
Bottle Divider Assembly (front view when installed)

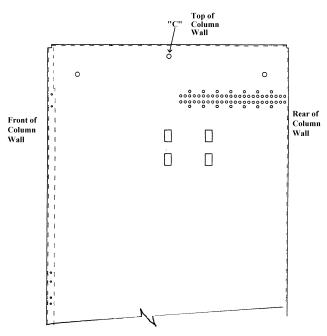


Figure 2 Narrow Column Wall (side view of top half of column wall)

TB 451

Use This Chart To "Set-Up" And "Shim" The T-Model Vender. Pre-Series 90, Beginning S/N 0001-2775DI To 0001-3176AO.

PLASTIC BOTTLE

Wide Columns All Columns Narrow Columns

PACKAGE DESCRIPTION & VENDERS APPROVED	COUNTRY	SEE PAGE(S)	LOADING DEPTH	PARTS PER COLUMN	CAM SETTING	CAM(S) REQ'D	REAR SPACER LOCATION	LOADING DEPTH	PARTS REQUIRED PER COLUMN	ROD IN	ROD IN	CAM SETTING	OTHER PARTS
16 oz. Glaciar Water Plastic Bottle in Model 501T	Argentina	2, 3, 5, & B1	2	1 right & left ribbed shim	4 notches	0	Hole 21	2	1 rotor, wide 1 bottle shim, right	-	1	#2	None
500 ml "Mt. Franklin" PET Bottle in Model 600T	Australia	2, 3, 5, & B1	2	1 right & left ribbed shim	4 notches	-	Hole 22	2	1 bubble shim, right 1 rotor, wide	1	1	#2	None
16 oz. PET Diet Sprite Plastic Bottle in Model 501T	Barbados	2, 3, 5, & B1	2	2 flat black shims	4 notches	0	Hole 19	2	1 rotor, wide 1 bottle shim, right	1	1	#5	None
355 ml Pureza Aga, 12 oz. Naya Spring Water Plastic Bottle in Models 501 & 600	Mexico Canada	2, 3, 5, B1, & B2	0	DO NOT VEND	-	-	Hole 21	2	1 rotor, wide 1 can stop shim, right	A	-	#3	None
330 ml Evian Natural Spring Water Plastic Bottle In Model 501T	France United States	2, 3, 5, 8, & B2	0	DO NOT VEND	-	-	Hole 17	2	1 rotor, narrow 1 w/a wall right	A*	C+	#3	None
50 cl Evian Natural Spring Water Plastic Bottle In T-Models	France	2, 3, & B2	0	DO NOT VEND	-	-	Hole 6	1	1 rotor, wide No shims required	A*	B+	#4	None
16 oz. "All Sport" Plastic Bottle in Model 501T	United States	2, 3, 5, B2, & B3	2	2 flat black shims	4 notches	0	Hole 21	2	1 bottle shim right & 2 shim back right 1 rotor, wide	Rear A Front B	-	#5	None
16 oz. Balsams Spring Water PET Bottle in Model 501T	United States	2, 3, 5, 8, & B3	2	2 right & left ribbed shims	4 notches	0	Hole 22	2	1 rotor, wide 1 w/a wall right, 1 bubble shim right	A*	B+	#5	None
12 oz. Castle Springs & 12 oz. Poland Springs Water Plastic Bottle in T-Models	United States	2, 3, 4, 5, & B3	0	DO NOT VEND	-	-	Hole 21	2	1 rotor, wide 1 can stop shim right	A	1	#3	None
20 oz. Coca-Cola "Contour" Plastic Bottle in Models 501 & 600	United States	2, 3, 5, B3, & B4	1	No shims	2 notches	New Adjustable Cam	Hole 8	1	1 rotor, wide 1 flat shim, right	-	-	#4	Can/ Bottle Chute

Wide Columns	All Columns	Narrow Columns
--------------	-------------	----------------

PACKAGE DESCRIPTION	COUNTRY	SEE	LOADING	PARTS	CAM	CAM(S)	REAR	LOADING	PARTS	ROD	ROD	CAM	OTHER
& VENDERS APPROVED		PAGE(S)	DEPTH	PER	SETTING	REQ'D	SPACER	DEPTH	REQUIRED	IN	IN	SETTING	PARTS
				COLUMN			LOCATION		PER COLUMN				
20 oz. Coca-Cola & Pepsi-Cola		2, 3, 4,				New			1 rotor, wide				Can/
(5 foot bottom) Plastic Bottle	United	5, 7,	1		2 notches	Adjustable	Hole 5	1	No shims	-	-	#4	Bottle
in Model 501T	States	& B4				Cam			required				Chute
											B+		
16.9 oz. Evian Water	United	2, 3, 5,	-	WILL NOT	-	-	Hole 7	1	1 shim back right	A*		#4	None
Plastic Bottle in Model 501T	States	& B4		VEND					1 rotor, wide				
	D " "								1 rotor, wide				
16 oz. Pepsi "PET" Plastic	Bennettsville, SC	2, 4, 5,	2	2 chute liner	4 notches	0	Hole 20	2	1 bottle shim	-	-	#5	None
Bottle in T-Models	50	6, & B4		extension					right				
									1 rotor, wide				
16 oz. Pepsi-Cola PET Plastic	Lewiston,	2, 4, 5,	2	2 chute liner	4 notches	-	Hole 20	2	1 bottle shim	-	-	#5	None
Bottle in Model 501T	ID	6, & B5		extension					right				
				4 flat metal									
16 oz. Pepsi-Cola PET Plastic	Washington	2, 4, 5,	2	shims	4 notches	0	Hole 22	2	1 bottle shim	-	-	#5	None
Bottle in T-Models	State	6, & B5		2 chute liner					right				
				extension					1 rotor, wide				
									1 rotor, wide				
490 ml Poland Spring	United	2, 4,	0	DO NOT	-	-	Hole 1	1	No shims	A*	B+	#4	None
Plastic Bottle in T-Models	States	& B5		VEND					required				

INDIVIDUAL COLUMN SET-UP & SHIMMING PRE-SERIES 90 T-MODELS SERIALIZED 0001-2775DI to 0001-3176AO

IMPORTANT: ALL PRE-SERIES 90 VENDERS HAVE THE 801,201,10x.x1 ROTOR FACTORY INSTALLED.

16 oz. PET "Glaciar Water" Plastic Bottle (Argentina) (In model 501T)

Wide Column Set-Up 2 deep

1 - 801,804,89x.x1 ribbed shim, right 1 - 801,804,90x.x1 ribbed shim, left

Cam setting #1 or 4 notches. Rear spacer set in hole #21.

Narrow Column Set-Up 2 deep

1 - 801,201,10x.x1 rotor, wide 1 - 497,070,26x.x3 bottle shim, right

Cam setting #2 or 2 notches. Rear spacer set in hole #21.

SET DISCHARGE MEMBER AND CLOSURE STRIP FOR BOTTLES.

500 ml "Mount Franklin" Plastic Bottle (Australia) (In model 600T)

Wide Column Set-Up 2 deep

1 - 801,804,89x.x1 ribbed shim, right 1 - 801,804,90x.x1 ribbed shim, left

Cam setting #1 or 4 notches. Rear spacer set in hole #22.

Narrow Column Set-Up 2 deep

1 - 801,201,10x.x1 rotor, wide

1 - 361,010,08x.x3 bubble shim, right

Cam setting #2 or 2 notches. Rear spacer set in hole #22.

SET DISCHARGE MEMBER AND CLOSURE STRIP FOR BOTTLES.

16 oz PET Diet Sprite Plastic Bottle (Barbados) (In model 501T)

Wide Column Set-Up 2 deep

2 - 801,804,96x.x1 flat black shim (1 each side)

Cam setting #1 or 4 notches. Rear spacer set in hole #19.

Narrow Column Set-Up 2 deep

1 - 801,201,10x.x1 rotor, wide 1 - 497,070,26x.x3 bottle shim, right

Cam setting #5 or 2 notches. Rear spacer set in hole #19.

SET DISCHARGE MEMBER AND CLOSURE STRIP FOR BOTTLES.

355 ml Pureza Aga Water Plastic Bottle (Mexico) (In model 501T)

12 oz Naya Spring Water Plastic Bottle (Canada) (In all T-models)

Wide Column Set-Up
DO NOT VEND

355 ml Pureza Aga Water Plastic Bottle (Mexico) (In model 501T)

12 oz Naya Spring Water Plastic Bottle (Canada) (In all T-models)

Narrow Column Set-Up 2 deep

1 - 801,201,10x.x1 rotor, wide

1 - 497,070,13x.x3 can stop shim, right 1 - 361,010,10x.x3 rod and spring assembly

Place rod in hole "A" of rotor. Cam setting #3 or 2 notches. Rear spacer set in hole #21.

330 ml Evian Natural Spring Water Plastic Bottle (France & United States) (In model 501T)

Wide Column Set-Up

DO NOT VEND

Narrow Column Set-Up 2 deep

1 - 801,201,15x.x1 rotor, narrow

1 - 901,902,59x.x1 yellow tubing, short Place one rod with long and short red tubing in hole "C" of rotor.

Place one rod with long and short yellow tubing in hole "A" of rotor.

Cam setting #3 or 2 notches.

Rear spacer set in hole #17.

*Important: If a center tie bar is on vender, it must be removed to install walls and replaced before vending.

50 cl Evian Water Plastic Bottle (France) (In all T-models)

Wide Column Set-Up

DO NOT VEND

Narrow Column Set-Up 1 deep

No shims.

1 - 801,201,10x.x1 rotor, wide

2 - 361,010,10x.x3 rod and spring assembly 1 - 901,902,00x.x1 red tubing, long 1 - 901,901,95x.x1 yellow tubing, long

Place one rod with yellow tube in hole "A" of rotor.

Place one rod with red tube in hole "B" of rotor.

Cam setting #4 or 1 notch.

Rear spacer set in hole #6.

SET DISCHARGE MEMBER AND CLOSURE STRIP FOR BOTTLES.

16 oz "All Sport" Plastic Bottle (United States) (In all T-models)

Wide Column Set-Up 2 deep

2 - 801,901,86x.x1 flat black shim (1 each side)

Cam setting #1 or 4 notches.

Rear spacer set in hole #21.

Load product cap to heel in wide columns.

Continued

16 oz "All Sport" Plastic Bottle (United States) (In all T-models)

Continued

Narrow Column Set-Up 2 deep

1 - 801,201,10x.x1 rotor, wide 1 - 497,070,26x.x3 bottle shim, right 1 - 361,010,10x.x3 rod & spring assembly

shim back (2 per right side in front of bottle shim) 2 - 474,040,06x.x3

Place rod in hole "A" rear and hole "B" front of rotor.

Cam setting #5 or 2 notches.

Rear spacer set in hole #21.

Load product cap to heel in narrow columns.

SET DISCHARGE MEMBER AND CLOSURE STRIP FOR BOTTLES.

16 oz. Balsams Spring Water Plastic Bottle (United States) (In model 501T)

Wide Column Set-Up 2 deep

2 - 801,804,89x.x1 ribbed shim, right ribbed shim, left 2 - 801,804,90x.x1

Cam setting #1 or 4 notches. Rear spacer set in hole #22.

Narrow Column Set-Up 2 deep

1 - 801,201,10x.x1 rotor, wide

1 - 498,010,70x.x3 w/a wall right, 16 oz. PET (501T)

bubble shim, right (install in front of wall) 1 - 361,010,08x.x3

2 - 361,010,10x.x3 rod and spring assembly yellow tubing, long 1 - 901.901.95x.x1 red tubing, long 1 - 901,902,00x.x1 Place one rod with red tubing in hole "B" of rotor.

Place one rod with yellow tubing in hole "A" of rotor.

Cam setting #5 or 2 notches.

Rear spacer set in hole #22.

IMPORTANT: Center tie bar must be removed to install wall and must be replaced before vending. SET DISCHARGE MEMBER AND CLOSURE STRIP FOR BOTTLES.

12 oz Poland Spring Water Plastic Bottle (In all T-models)

12 oz Castle Springs Water Plastic Bottle (In all T-models)

Wide Column Set-Up

DO NOT VEND

Narrow Column Set-Up 2 deep

1 - 801,201,10x.x1 rotor, wide

1 - 497.070.13x.x3 can stop shim, right 1 - 361.010.10x.x3 rod and spring assembly

Place rod in hole "A" of rotor. Cam setting #3 or 2 notches. Rear spacer set in hole #21.

20 oz. Coca-Cola Contour Plastic Bottle (United States) (In models 501 & 600)

Wide Column Set-Up 1 deep

No shims required.

1 - 801,804,46x.x1 flat cam black (1 per motor)

Cam setting #1 or 2 notches. Rear spacer set in hole #8.

20 oz. Coca-Cola Contour Plastic Bottle (United States) (In models 501 & 600)

Continued

Narrow Column Set-Up 1 deep

1 - 361,010,07x.x3 flat metal shim, right

Cam setting #4 or 1 notch. Rear spacer set in hole #8.

20 oz Coca-Cola Plastic Straight Wall Bottle {5 footed bottom)} (United States) (In model 501T) 20 oz Pepsi-Cola Plastic Bottle {5 footed bottom} (United States) (In model 501T)

Wide Column Set-Up 1 deep

No shims required.

1 - 801,804,46x.x1 flat adjustable cam, black (1 per motor)

Cam setting 2 notches. Rear spacer set in hole #5.

Narrow Column Set-Up 1 deep

No shims required.

1 - 801,201,10x.x1 rotor, wide

Cam setting #4 or 1 notch. Rear spacer set in hole #5.

SET DISCHARGE MEMBER AND CLOSURE STRIP FOR BOTTLES.

16.9 oz Evian Water Plastic Bottle (United States) (In model 501T)

Wide Column Set-Up

WILL NOT VEND.

Narrow Column Set-Up 1 deep

1 - 801,201,10x.x1 rotor, wide 1 - 474,040,06x.x3 shim back, right 2 - 361,010,10x.x3 rod and spring assembly

1 - 901,901,95x.x1 yellow tubing, long 1 - 901,902,59x.x3 yellow tubing, short 1 - 901,902,00x.x1 red tubing, long 1 - 901,902,60x.x3 red tubing, short

Place one rod with long & short red tubing in hole "B" of rotor.

Place on rod with long & short yellow tubing in hole "A" of rotor.

Cam setting #4 or 1 notch. Rear spacer set in hole #7.

Remove can retainers (triangles) from oscillator.

SET DISCHARGE MEMBER AND CLOSURE STRIP FOR BOTTLES.

16 oz Pepsi "PET" Plastic Bottle (Bennettsville, South Carolina) (In all T-models)

Wide Column Set-Up 2 deep

2 - 498,010,05x.x3 chute liner extension (2 per vender)

No shims required.

Cam setting #1 or 4 notches.

Rear spacer set in hole #20.

Narrow Column Set-Up 2 deep

1 - 801,201,10x.x1 rotor, wide 1 - 497,070,26x.x3 bottle shim, right

Cam setting #5 or 2 notches. Rear spacer set in hole #20.

16 oz PET Pepsi Plastic Bottle (Lewiston, Idaho) (In model 501T)

Wide Column Set-Up 2 deep

2 - 498,010,05x.x3 chute liner extension (2 per vender)

No shims required.

Cam setting #1 or 4 notches. Rear spacer set in hole #20.

Narrow Column Set-Up 2 deep

1 - 801,201,10x.x1 rotor, wide 1 - 497,070,26x.x3 bottle shim, right

Cam setting #5 or 2 notches. Rear spacer set in hole #20.

SET DISCHARGE MEMBER AND CLOSURE STRIP FOR BOTTLES.

16 oz Pepsi Plastic Bottle (Washington State) (In all T-models)

Wide Column Set-Up 2 deep

4 - 361,010,07x.x3 flat metal shim (2 each side) 2 - 498,010,05x.x3 chute liner extension (2 per vender)

Cam setting #1 or 4 notches. Rear spacer set in hole #22.

Narrow Column Set-Up 2 deep

1 - 801,201,10x.x1 rotor, wide 1 - 497,070,26x.x3 bottle shim, right

3 - 474,040,06x.x3 shim back, right (install behind bottle shim)

Cam setting #5 or 2 notches. Rear spacer set in hole #22.

SET DISCHARGE MEMBER AND CLOSURE STRIP FOR BOTTLES.

490 ml Poland Spring Water Plastic Bottle (In all T-models)

Wide Column Set-Up

DO NOT VEND

Narrow Column Set-Up 1 deep

No shims.

1 - 801.201.10x.x1 rotor, wide

2 - 361,010,10x.x3 rod & spring assembly 1 - 901,902,00x.x1 red tubing, long 1 - 901,901,95x.x1 yellow tubing, long

Place one rod with yellow tubing in hole "A" of rotor.

Place one rod with red tubing in hole "B" of rotor.

Cam setting #4 or 1 notch. Rear spacer set in hole #15.

Use This Chart To "Set-Up" And "Shim" The T-Model Vender. Series 90, Beginning S/N 0001-3176ao And Up.

PLASTIC BOTTLE

Wide Columns All Columns Narrow Columns

PACKAGE DESCRIPTION & VENDERS APPROVED	COUNTRY	SEE PAGE(S)	LOADING DEPTH	PARTS PER COLUMN	CAM SETTING	CAM(S) REQ'D	REAR SPACER LOCATION	LOADING DEPTH	PARTS REQUIRED PER COLUMN	ROD IN		CAM SETTING	OTHER PARTS
16 oz. PET Glaciar Water PET Bottle in Model 501T	Argentina	2, 3, 5, & D1	2	1 right & left ribbed shims	4 notches	Green/ Gold	Hole 21	2	1 rotor, wide 1 bubble shim right	ı	-	#2	None
500 ml Coca-Cola "Contour" Bottle in Models 500T & 600T	Australia	2, 3, 5, & D1	1	2 right & left ribbed shims	2 notches	Blue/ Gold	Hole 7	1	1 rotor, wide 2 flat shims right	A	-	#4	Can/ Bottle Chute
600 ml Coca-Cola Contour, 600 ml Multi-Brand, & 600 ml Sprite Plastic Bottle in Models 501 & 600	Australia	2, 3, 5, & D3	1	2 flat black shims	2 notches	Blue/ Gold	Hole 9	1	1 rotor, wide	-	-	#4	Can/ Bottle Chute
500 ml "Mt. Franklin" PET Bottle in Model 600T	Australia	2, 3, 5, D1, & D2	2	1 right & left ribbed shim	4 notches	Green/ Gold	Hole 22	2	1 rotor, wide 1 bubble shim right	-	-	#2	None
600 ml PET Pepsi-Cola "Swirl" Bottle in Models 501 & 600	Australia	2, 3, 5, & D2	1	2 flat black shims	2 notches	Blue/ Gold	Hole 7	1	1 rotor, wide	-	-	#4	Can/ Bottle Chute
500 ml Straight Plastic Bottle in Model 501T	Australia	2, 3, 5, & D2	1	2 right & left ribbed shims, 2 flat shims	2 notches	Blue/ Gold	Hole 7	1	1 metal shim right, 1 rotor, wide	A+	C*	#4	None
16 oz. PET Diet Sprite Plastic Bottle in Model 501T	Barbados	2, 3, 5, & D3	2	2 flat black shims	4 notches	Green/ Gold	Hole 19	2	1 rotor, wide 1 bottle shim right	-	-	#5	None
3 Tennis Ball Plastic Canister in Model 522T	Canada & Mexico	2, 3, & D3	1	No shims	2 notches	Blue/ Gold	Hole 7	NA	NA	NA	NA	NA	None
355 ml Pureza Aga, 12 oz. Naya Spring Water Plastic Bottle in Models 501 & 600	Mexico & Canada	2, 3, 5, & D3	0	DO NOT VEND	-	-	Hole 21	2	1 rotor, wide 1 can stop shim right	A	-	#3	None
16.9 oz. Naya and 16.9 oz. Avalon Water Plastic Bottle in Model 501T	Canada & United States	2, 3, 5, & D4	1	2 right & left ribbed shims 2 flat shims	2 notches	Blue/ Gold	Hole 6	1	1 rotor, wide 1 flat shim right	A*	B+	#4	None
437 ml Pepsi-Cola Plastic Bottle in Model 501T	Costa Rica	2, 3, 5, & D4	2	No shims	4 notches	Green/ Gold	Hole 22	2	1 bottle shim, 1 rotor, wide	-	-	#5	None

@, +, and * see page 5. NA = Not Applicable TB 451 Page C1 of C6

PACKAGE DESCRIPTION & VENDERS APPROVED	COUNTRY	SEE PAGE(S)	LOADING DEPTH	PARTS PER	CAM SETTING	CAM(S) REQ'D	REAR SPACER	LOADING DEPTH	PARTS REQUIRED	ROD IN	ROD IN	CAM SETTING	OTHER PARTS
				COLUMN			LOCATION		PER COLUMN				
330 ml Evian Natural Spring Water Plastic Bottle in T-models	France & United States	2, 3, 5, 8, & D4	0	DO NOT VEND	-	-	Hole 17	2	1 rotor, wide 1 sold out paddle 1 w/a wall right	A*	C+	#3	None
50 cl Evian Natural Spring Water Plastic Bottle in T-models	France	2, 3, & D5	0	DO NOT VEND	-	-	Hole 6	1	1 rotor, wide	A*	B+	#4	None
500 ml "All Sport" Plastic Bottle in T-Models	Puerto Rico	2, 3, 5, & D5	1	2 flat black shims	2 notches	Blue/ Gold	Wide: Hole 4 Narrow: Hole 20	2	1 rotor, wide 1 bubble shim, right 1 shim back right	Rear A Front C	-	#2	None
500 ml Coca-Cola "Contour" Plastic Bottle in Model 501T	Norway & Spain	2, 3, 5, & D5	1	2 right & left ribbed shims	2 notches	Blue/ Gold	Hole 8	1	1 rotor, narrow	-	-	#4	None
1 Liter PET Coca-Cola Bottle in Model 522T Circular	Spain	2, 3, 9, & D6	1	1 large product oscillator	2 notches	Blue/ Gold	Hole 13	NA	NA	NA	NA	NA	Discharge Member, Can/Bottle Chute
500 ml Coca-Cola "Contour" Bottle in Model 522T	United Kingdom	2, 3, 5, & D6	1	2 right & left ribbed shims	2 notches	Blue/ Gold	Hole 7	NA	NA	NA	NA	NA	Can/ Bottle Chute
16 oz. "All Sport" Plastic Bottle in T-Models	United States	2, 3, 5, & D6	2	2 flat black shims	4 notches	Green/ Gold	Hole 20	2	1 rotor, wide 1 bottle shim, right 2 shim backs right	Rear A Front B	-	#5	None
20 oz. "All Sport" Plastic Bottle in all T-Models	United States	2, 3, 5, & D7	1	2 flat black shims	2 notches	Blue/ Gold	Hole 6	1	1 rotor, wide No shims required	-	-	#4	None
20 oz. Aquafina "Wide Mouth" PET Bottle & 20 oz. Pepsi-Cola "Wide Mouth" Quick Slam Plastic Bottle in Models 501 & 630	United States	2, 3, 4, 5, & D7	1	1 right & left ribbed shim	2 notches	Blue/ Gold	Hole 7	1	1 rotor, wide	-	-	#4	Can/ Bottle Chute
16 oz. Balsams Spring Water PET Bottle in Model 501T	United States	2, 3, 5, 8, & D7	2	2 flat black and 2 right & left ribbed shims	4 notches	Green/ Gold	Hole 23	2	1 formed shim right, 1 rotor, wide 1 bubble shim right	-	-	#3	None

Wide Columns	All Columns	Narrow Columns	
--------------	-------------	----------------	--

PACKAGE DESCRIPTION & VENDERS APPROVED	COUNTRY	SEE PAGE(S)	LOADING DEPTH	PARTS PER COLUMN	CAM SETTING	CAM(S) REQ'D	REAR SPACER LOCATION	LOADING DEPTH	PARTS REQUIRED PER COLUMN	ROD IN	ROD IN	CAM SETTING	OTHER PARTS
12 oz. Castle Springs & 12 oz. Poland Spring Water Plastic Bottle in T-Models	United States	2, 3, 4, 5, D7, & D8	0	DO NOT VEND	-	-	Hole 21	2	1 rotor, wide 1 can stop shim right	A	-	#3	None
16 oz. Coca-Cola Plastic Bottle in Models 501, 522, & 600	United States	2, 3, &D8	2	2 flat shims	4 notches	Green/Gold	Hole 21	2	1 rotor, wide 1 bottle shim right	-	-	#5	None
20 oz. Surge, 20 oz. Sprite, & 20 oz. Coca-Cola "Contour" Plastic Bottle in T-Models	United States	2, 3, 4, 5, 7, & D8	2	1 large product sold out paddle, 1 bottle neck support & retainer, mounting straps	4 notches	White	Wide: Ultimate depth rear spacer Narrow: Hole 8	1	1 flat shim, right 1 rotor, wide	-	-	#4	Can/ Bottle Chute for Coke only
1 Liter Sprite Plastic Bottle in Models 630T, 600T, & 522T	United States	2, 4, 5, 9, & D9	1	1 large product oscillator, 1 large product sold out paddle, 1 right & left w/a shim	2 notches	Blue/Gold	Hole 9	-	WILL NOT VEND	-	-	-	Can/ Bottle Chute, Rear spacer support, Discharge member
20 oz. Coca-Cola and Pepsi-Cola Plastic Bottle in all T-Models	United States	2, 3, 4, & D10	2	1 bottle neck support & retainer	4 notches	White	Wide: Hole 23 Narrow: Pepsi: Hole 5 Coke: Hole 8	1	1 rotor, wide	-	-	#4	Can/ Bottle Chute
1 Liter Coca-Cola Contour Plastic Bottle in Models 522T & 630T	United States	2, 3, 5, 9, & D9	1	1 large product oscillator, 1 large product sold out paddle, 1 right & left w/a shim	2 notches	Blue/ Gold	Hole 11	NA	NA	NA	NA	NA	Tie strip, Can/ Bottle Chute, Rear spacer support, discharge member
16 oz. Crystal Light, 16.9 oz. Poland Spring, & 16.9 oz. LaCroix Water Bottle in Model 501T	United States	2, 3, 4, 5, & D10	1	2 right & left ribbed shims, 2 flat shims	2 notches	Blue/ Gold	Hole 5	1	1 rotor, narrow	-	-	#4	None

DACKAGE DESCRIPTION	COLINITRA	CEE	LOADING	DADTC	CAM	CAM(C)	DEAD	LOADING	DADTC	DOD	ROD	CAM	OTHER
PACKAGE DESCRIPTION & VENDERS APPROVED	COUNTRY	SEE PAGE(S)	LOADING DEPTH	PARTS PER	CAM SETTING	CAM(S) REQ'D	REAR SPACER	LOADING DEPTH	PARTS REQUIRED	IN	IN	SETTING	PARTS
& VENDERS AFFROVED		PAGE(S)	DEFIN	COLUMN	SETTING	KEQ D	LOCATION	DEFIR	PER COLUMN	111	111	SETTING	PARIS
16.9 oz. Poland Spring,				COLCIVEY			Zoeminor		TER COLCUIT				
16.9 oz. Calistoga,		2, 3, 4,		1 right & left			Wide:						
16.9 oz. Ozarka,	United	5, 7,	2	ribbed shim,	4 notches	White	Hole 23	1	1 rotor, narrow	_	_	#4	Chute with
16.9 oz. Zephyrhills,	States	& D11		8 shim backs,			Narrow:		,				Extensions
16.9 oz. Ice Mountain,				2 flat metal			Hole 5						
16.9 oz. Arrowhead,				shims,									
16.9 oz. Deer Park Water Plastic				1 bottle neck									
Bottle in Model 501T				support									
20 oz. Dr. Pepper Angle				1 bottle neck			İ						
(Proprietary) Bottle in all	United	2, 3, 7,	2	support &	4 notches	White	Hole 23	NA	NA	NA	NA	NA	NA
T-Models	States	& D11		retainer									
							İ						Can/
20 oz. Mistic Sport Plastic	United	2, 4, 5,	1	1 right & left	2 notches	Blue/	Hole 8	0	NA	NA	NA	NA	Bottle
Bottle in Model 501T	States	& D11		ribbed shim		Gold							Chute
20 oz. Mt. Shasta PET,							Wide:						
20 oz. Dr. Pepper PET, and	United	2, 3, 4,	2	1 bottle neck	4 notches	White	Hole 23	1	1 rotor, wide	-	-	#4	Can/
20 oz. Plastic Bottle	States	7, & D12		support &			Narrow:						Bottle
in Model 522				retainer			Hole 5						Chute
							DP Hole 6						
16.9 oz. Evian Water Plastic	United	2, 3, 5,	0	DO NOT	-	-	Hole 7	1	1 shim back	A*	B+	#4	None
Bottle in Model 501T	States	& D12		VEND					right				
							Top Hole:						
20 oz. PET Gatorade Bottle in	United	2, 4, 5,	2	2 flat black	4 notches	White	23	1	1 rotor, wide	-	-	#4	Can/
Models 501T & 600T	States	& D12		shims			Bottom:						Bottle
							Maximum						Chute
							Depth						
				2 right & left					1 rotor, wide		_		
16 oz. PET Glen Falls Water	United	2, 4, 5,	1	ribbed shims,	2 notches	Blue/	Hole 6	1	1 flat shim,	A*	B+	#4	None
Bottle in Model 501T	States	& D13		2 flat shims		Gold			right				
				2 right & left									
16.9 oz. Hinkley & Schmitt	United	2, 4, 5,	1	ribbed shims,	2 notches	Blue/	Hole 5	1	1 rotor, narrow	-	-	#4	None
Straight Wall Bottle in	States	& D13		2 flat black		Gold							
Models 501 & 600				shims									

PACKAGE DESCRIPTION	COUNTRY	SEE	LOADING	PARTS	CAM	CAM(S)	REAR	LOADING	PARTS		ROD		OTHER
& VENDERS APPROVED		PAGE(S)	DEPTH	PER COLUMN	SETTING	REQ'D	SPACER LOCATION	DEPTH	REQUIRED PER COLUMN	IN	IN	SETTING	PARTS
12 oz. Mountain Valley Spring Water Bottle in Model 501T	United States	2, 4, 5, & D13	0	DO NOT VEND	-	-	Hole 22	2	1 rotor, narrow 1 bottle shim, right	-	-	#3	None
16.9 oz. Mountain Valley Water Plastic Bottle in Models 501T & 630T	United States	2, 4, 5, 7, & D14	2	1 bottle neck support, 1 right & left ribbed shim, 6 shim backs, 2 flat metal shims	4 notches	White	Wide: Hole 23 Narrow: Hole 5	1	1 rotor, narrow	-	-	#4	None
16 oz. Pepsi –Cola PET Plastic Bottle in T-Models	Bennettsville, SC	2, 4, 5, 6, & D14	2	2 chute liner extensions	4 notches	Green/ Gold	Hole 20	2	1 rotor, wide 1 bottle shim right	-	-	#5	None
16 oz. Pepsi-Cola PET in models 501T	Lewiston, ID	2, 4, 5, 6, & D14	2	2 chute liner extensions	4 notches	Green/ Gold	Hole 20	2	1 rotor, wide 1 bottle shim right	-	-	#5	None
16 oz. Pepsi-Cola PET Plastic Bottle in T-Models	Washington State	2, 4, 5, & D15	2	4 flat metal shims, 2 chute liner extensions	4 notches	Green/ Gold	Hole 22	2	1 bottle shim right	-	-	#5	None
20 oz. Pepsi-Cola "Fast Break" & Quick Slam Plastic Bottle in T-Models	United States	2, 4, 5, 7, & D15	2	Mounting straps, w/a rear spacer, 1 bottle neck support & retainer, large product sold out paddle	4 notches	White	Wide: Ultimate depth rear spacer Narrow: Hole #8	1	1 rotor, wide 1 flat shim, right	-	-	#4	Can/ Bottle Chute
20 oz. Pepsi-Cola "Fast Break" Plastic Bottle in Model 522T	Birmingham, AL	2, 4, 5, & D15	1	2 right & left ribbed shims	2 notches	Blue/ Gold	Hole #8	NA	NA	NA	NA	NA	Can/ Bottle Chute
20 oz. Nestea (Straightwall), 20 oz Pepsi-Cola (3 section bottom) Plastic Bottle in All T-Models	United States Goldsboro, NC	2, 4, 7, & D16	2	1 bottle neck support & retainer	4 notches	White	Wide: Hole 23 Narrow: Hole 5	1	1 rotor, wide	-	-	#4	Can/ Bottle Chute

Wide Columns	All Columns	Narrow Columns	
--------------	-------------	----------------	--

PACKAGE DESCRIPTION & VENDERS APPROVED	COUNTRY	SEE PAGE(S)	LOADING DEPTH	PARTS PER	CAM SETTING	CAM(S) REQ'D	REAR SPACER	LOADING DEPTH	REQUIRED	ROD IN	ROD IN	CAM SETTING	OTHER PARTS
1 Liter PET Pepsi-Cola "Wide Mouth" Big Slam in Models 522T & 630T	United States	2, 4, 5, 9, & D16	1	1 large product oscillator, 1 large product sold out paddle, 1 right & left w/a shim	2 notches	Blue/ Gold	Hole 11	NA	PER COLUMN NA	NA	NA	NA	Tie strip, Can/ Bottle Chute, Rear spacer support, Discharge Member
490 ml Poland Spring Plastic Bottle in T-Models	United States	2, 4, & D17	0	DO NOT VEND	-	-	Hole 1	1	1 rotor, wide	A*	B+	#4	None
20 oz. Powerade Plastic Bottle in T-Models	United States	2, 4, 5, & D17	2	W/a rear spacer, 2 flat black shims, 1 oscillator paddle extension	4 notches	White	Wide: Hole 23 Narrow: Hole 4	1	1 rotor, wide	-	-	#4	None
20 oz. Pure American Water Bottle in T-Models	United States	2, 4, 5, 7, & D18	2	2 flat shims, 1 bottle neck support & retainer, 1 large product sold out paddle	4 notches	White	Wide: Hole 23 Narrow: Hole 6	1	1 rotor, wide	-	-	#4	None
16.9 oz. Zephyrhills Water, 16.9 oz. Vermont Pure Water, & 16.9 oz. Castle Springs Water Plastic Bottle in Models 501 & 600	United States	2, 3, 4, 5, & D17	1	2 right & left ribbed shims, 2 flat shims	2 notches	Blue/ Gold	Vermont Pure & Zephyrhills: Hole 6 Castle Springs: Hole 5	1	1 rotor, narrow	-	-	#4	None
16 oz. VeryFine Chillers Plastic Bottle in Model 501T	United States	4, 5, 10, & D18	2	1 right & left ribbed shims	4 notches	Green/ Gold	Hole 21	2	1 rotor, narrow 1 bottle shim, right 1 bottle divider assy.	С	-	#2	None
24 oz. Zephyrhills Water Sport Cap Bottle in Models 501T & 522T	United States	2, 4, 5, & D18	1	1 right & left ribbed shims	2 notches	Blue/ Gold	Hole 10	1	1 hole plug rear spacer	-	-	4	None

INDIVIDUAL COLUMN SET-UP & SHIMMING SERIES 90 T-MODELS SERIALIZED 0001-3176AO and UP

IMPORTANT: VENDERS SERIALIZED 0001-6090CQ AND HIGHER HAVE THE 801,201,23x.x1 TRIPLE DEPTH CAN ROTOR FACTORY INSTALLED.

16 oz PET "Glaciar Water" Plastic Bottle (Argentina) (In model 501T)

Wide Column Set-Up 2 deep

1 - 801,804,89x.x1 right ribbed shim 1 - 801,804,90x.x1 left ribbed shim 1 - 801,806,41x.x1 vend cam, green 1 - 801,806,40x.x1 adjustable cam, gold

Cam setting #1 or 4 notches. Rear spacer set in hole #21.

Narrow Column Set-Up 2 deep

1 - 801,201,22x.x1 rotor, wide 1 - 361,010,08x.x3 bubble shim, right

Cam setting #2 or 2 notches. Rear spacer set in hole #21.

SET DISCHARGE MEMBER AND CLOSURE STRIP FOR BOTTLES.

500 ml Coke Contour Bottle (Australia) (In models 501T & 600T)

Wide Column Set-Up 1 deep

2 - 801,804,89x.x1 right ribbed shim 2 - 801,804,90x.x1 left ribbed shim 1 - 801,806,39x.x1 vend cam, blue 1 - 801,806,40x.x1 adjustable cam, gold

1 - 324,000,20x.x3 can/bottle chute assembly (1 per vender)

Cam setting #1 or 2 notches. Rear spacer set in hole #7.

Remove can retainers (triangles) from oscillator.

Install the can/bottle chute.

Narrow Columns Set-Up 1 deep

1 - 361,010,10x.x3 rod & spring assembly 2 - 361,010,07x.x3 flat shim, right 1 - 801,201,22x.x1 rotor, wide

Place rod in hole A of rotor. Cam setting #4 or 1 notch. Rear spacer set in hole #7.

SET DISCHARGE MEMBER AND CLOSURE STRIP FOR BOTTLES.

500 ml "Mount Franklin" Plastic Bottle (Australia) (In model 600T)

Wide Column Set-Up 2 deep

1 - 801,804,89x.x1 right ribbed shim 1 - 801,804,90x.x1 left ribbed shim 1 - 801,806,41x.x1 vend cam, green 1 - 801,806,40x.x1 adjustable cam, gold

Cam setting #1 or 4 notches. Rear spacer set in hole #22.

500 ml "Mount Franklin" Plastic Bottle (Australia) (In model 600T)

Continued

Narrow Column Set-Up 2 deep

1 - 361,010,08x.x3 bubble shim, right 1 - 801,201,22x.x1 rotor, wide

Cam setting #2 or 2 notches. Rear spacer set in hole #22.

SET DISCHARGE MEMBER AND CLOSURE STRIP FOR BOTTLES.

600 ml PET Pepsi "Swirl" Bottle (Australia) (In models 501 & 600)

Wide Column Set-Up 1 deep

2 - 801,901,86x.x1 flat black shim (1 each side)

1 - 801,806,39x.x1 vend cam, blue 1 - 801,806,40x.x1 adjustable cam, gold

1 - 324,000,20x.x3 can/bottle chute assembly (1 per vender)

Cam setting #1 or 2 notches. Rear spacer set in hole #7.

Narrow Column Set-Up 1 deep

No shims required.

1 - 801,201,22x.x1 rotor, wide

Cam setting #4 or 1 notch. Rear spacer set in hole #7.

SET DISCHARGE MEMBER AND CLOSURE STRIP FOR BOTTLES.

500 ml Straight Plastic Bottle (Australia) (In models 501T & 600T)

Wide Column Set-Up 1 deep

2 - 801,804,89x.x1 right ribbed shim 2 - 801,804,90x.x1 left ribbed shim 2 - 801,901,86x.x1 flat shim (1 each side) chute divider (1 per vender) 1 - 324,000,06x.x3 1 - 801,806,39x.x1 vend cam, blue 1 - 801,806,40x.x1 adjustable cam, gold

Cam setting #1 or 2 notches. Rear spacer set in hole #7.

Remove can retainers (triangles) from oscillator.

Narrow Column Set-Up 1 deep

1 - 801,201,22x.x1 rotor, wide

1 - 361,010,11x.x3 metal shim, 16 oz. bottle (1 per right side)

2 - 361,010,10x.x3 rod and spring assembly

red tubing, long 1 - 901,902,00x.x1 1 - 901,901,95x.x1 yellow tubing, long Place one rod with red tubing in hole "A" of rotor.

Place one rod with yellow tubing in hole "C" of rotor.

Cam setting #4 or 1 notch. Rear spacer set in hole #7.

600 ml PET Coca-Cola "Contour" Bottle (Australia) (In models 501 & 600)

600 ml PET Multi-Brand Bottle (Australia) (In models 501 & 600)

600 ml PET Sprite Bottle (Australia) (In models 501 & 600)

Wide Column Set-Up 1 deep

2 - 801,804,86x.x1 flat black shim (1 each side)

1 - 801,806,39x.x1 vend cam, blue 1 - 801,806,40x.x1 adjustable cam, gold

1 - 324,000,20x.x3 can/bottle chute assembly (1 per vender)

Cam setting #1 or 2 notches. Rear spacer set in hole #9.

SET DISCHARGE MEMBER AND CLOSURE STRIP FOR BOTTLES.

Narrow Column Set-Up 1 deep

No shims required.

1 - 801,201,22x.x1 rotor, wide

Cam setting #4 or 1 notch Rear spacer set in hole #9.

16 oz PET Diet Sprite Plastic Bottle (Barbados) (In model 501T)

Wide Column Set-Up 2 deep

2 - 801,804,86x.x1 flat black shim (1 each side)

1 - 801,806,41x.x1 vend cam, green 1 - 801,806,40x.x1 adjustable cam, gold

Cam setting #1 or 4 notches. Rear spacer set in hole #19.

Narrow Column Set-Up 2 deep

1 - 497,070,26x.x3 bottle shim, right 1 - 801,201,22x.x1 rotor, wide

Cam setting #5 or 2 notches. Rear spacer set in hole #19.

SET DISCHARGE MEMBER AND CLOSURE STRIP FOR BOTTLES.

3 Tennis Ball Plastic Canister (Canada & Mexico) (In model 522T)

Note: Load one canister with cap to front, and next canister with cap to rear. Continue to alternate canisters to load.

Wide Column Set-Up 1 deep

No shims required.

1 - 801,806,39x.x1 vend cam, blue 1 - 801,806,40x.x1 adjustable cam, gold

1 - 497,073,00x.x3 can/bottle chute tennis ball assembly (1 per vender)

Cam setting #1 or 2 notches. Rear spacers set in hole #7.

Remove can retainers (triangles) from oscillator.

SET DISCHARGE MEMBER AND CLOSURE STRIP FOR BOTTLES.

355 Pureza Aga Water Plastic Bottle (Mexico) (In model 501T)

12 oz Naya Spring Water Plastic Bottle (Canada) (In all T-models)

Wide Column Set-Up

DO NOT VEND

Narrow Column Set-Up 2 deep

1 - 801,201,22x.x1 rotor, wide

1 - 497,070,13x.x3 can stop shim, right 1 - 361,010,10x.x3 rod & spring assembly

Place rod in hole "A" of rotor. Cam setting #3 or 2 notches. Rear spacer set in hole #21.

16.9 oz Naya Water Plastic Bottle (Canada) (In model 501T)

16.9 oz. Avalon Water Plastic Bottle (United States) (In model 501T)

Wide Column Set-Up 1 deep

2 - 801,804,90x.x1 left ribbed shim 2 - 801,804,89x.x1 right ribbed shim

2 - 801,901,86x.x1 flat black shim (1 each side)

1 - 801,806,39x.x1 vend cam, blue 1 - 801,806,40x.x1 adjustable cam, gold

Cam setting #1 or 2 notches.

Rear spacer set in hole #6.

Remove can retainers (triangles) from oscillator.

Narrow Column Set-Up 1 deep

1 - 801,201,22x.x1 rotor, wide 1 - 361,010,07x.x3 flat shim, right

rod and spring assembly 2 - 361,010,10x.x3 yellow tubing, long 1 - 901,901,95x.x1 1 - 901,902,00x.x1 red tubing, long

Place one rod with red tubing in hole "B" of rotor.

Place one rod with yellow tubing in hole "A" of rotor.

Cam setting #4 or 1 notch. Rear spacer set in hole #6.

SET DISCHARGE MEMBER AND CLOSURE STRIP FOR BOTTLES.

473 ml Pepsi PET Bottle (Costa Rica) (In model 501)

Wide Column Set-Up 2 deep

No shims required.

Cam setting #1 or 4 notches.

Rear spacer set in hole #22.

Narrow Column Set-Up 2 deep

1 - 497.070.26x.x3 bottle shim, right rotor, wide 1 - 801,201,22x.x1

Cam setting #5 or 2 notches. Rear spacer set in hole #22.

SET DISCHARGE MEMBER AND CLOSURE STRIP FOR BOTTLES.

330 ml Evian Natural Spring Water Plastic Bottle (France & United States) (In all T-models)

Wide Column Set-Up

DO NOT VEND

Narrow Column Set-Up 2 deep

1 - 432,070,17x.x3 sold out paddle 1 - 801,201,23x.x1 rotor, narrow 1 - 497,010,90x.x3 w/a wall right (501T)

2 - 361,010,10x.x3 rod & spring assembly 1 - 901,902,00x.x1 red tubing, long red tubing, short 1 - 901,902,60x.x1 1 - 901,901,95x.x1 yellow tubing, long yellow tubing, short 1 - 901,902,59x.x1

Place one rod with long and short red tubing in hole "C" of rotor.

Place one rod with long and short yellow tubing in hole "A" of rotor.

Cam setting #3 or 2 notches.

Rear spacer set in hole #17.

Important: Center tie bar must be removed to install walls and must be replaced before vending.

50 cl Evian Water Plastic Bottle (France) (In all T-models)

Wide Column Set-Up

DO NOT VEND

Narrow Column Set-Up 1 deep

1 - 801,201,22x.x1 rotor, wide

No shims required.

2 - 361,010,10x.x3 rod & spring assembly 1 - 901,902,00x.x1 red tubing, long 1 - 901,901,95x.x1 yellow tubing, long

Place one rod with yellow tubing in hole "A" of rotor.

Place one rod with red tubing in hole "B" of rotor.

Cam setting #4 or 1 notch. Rear spacer set in hole #6.

SET DISCHARGE MEMBER AND CLOSURE STRIP FOR BOTTLES.

500 ml All Sport Plastic Bottle (Puerto Rico) (In all models)

Wide Column Set-Up 1 deep

2 - 801,901,86x.x1 flat black shim (1 each side)

1 - 801,806,39x.x1 vend cam, blue 1 - 801,806,40x.x1 adjustable cam, gold

Cam setting #1 or 2 notches. Rear spacer set in hole #4.

Remove can retainers (triangles) from oscillator.

Narrow Column Set-Up 2 deep

1 - 801,201,22x.x1 rotor, wide

1 - 361,010,10x.x3 rod & spring assembly 1 - 361,010,08x.x3 bubble shim, right

1 - 474,040,06x.x3 shim back (1 per right side in front of bubble shim)

Place rod in hole "A" rear and hole "C" front of rotor.

Cam setting #2 or 2 notches. Rear spacer set in hole #20.

I and a made and a second second

Load product cap to heel in narrow columns.

SET DISCHARGE MEMBER AND CLOSURE STRIP FOR BOTTLES.

500 ml Coca-Cola Contour Plastic Bottle (Spain) (In model 501T) 500 ml Coca-Cola Contour Plastic Bottle (Norway) (In model 501T)

Wide Column Set-Up 1 deep

2 - 801,804,90x.x1 left ribbed shim 2 - 801,804,89x.x1 right ribbed shim 1 - 801,804,39x.x1 vend cam, blue 1 - 801,806,40x.x1 adjustable cam, gold

Cam setting #1 or 2 notches. Rear spacer set in hole #8.

Remove can retainers (triangles) from oscillator.

Narrow Column Set-Up 1 deep

1 - 801,201,23x.x1 rotor, narrow

No shims required.

Cam setting #4 or 1 notch.

Rear spacer set in hole #8.

1 Liter PET Coca-Cola Bottle (Spain) (In model 522T Circular)

Wide Mouth Set-Up 1 deep

1 - 801,201,48x.x1 oscillator, large product 1 - 801,806,39x.x1 vend cam, blue

adjustable cam, gold 1 - 801,806,40x.x1

1 - 432,070,27x.x3 sold out paddle, large product

Must load one bottle with cap to rear and next bottle with cap to front, and continue this pattern. extended discharge member - Coke Circular & Generic Circular venders (1 per vender)

1 - 324,000,30x.x3 Can & Bottle assy. with divider (1 per vender)

Must use rear spacer built on run 6195 or after, or remove 1/4" from bottom of rear spacer. Note: 1.)

- 2.) Must use delivery port built on run 6166 or after, or modify delivery port accordingly.
- 3.) Remove metal closure strip from delivery port.

Cam setting #1 or 4 notches. Rear spacer set in hole #13.

1 - 491,051,70x.x4

Narrow Column Set-Up

Not applicable.

500 ml Coca-Cola "Contour" Plastic Bottle (United Kingdom) (In model 522T)

Wide Column Set-Up 1 deep

2 - 801.804.89x.x1 right ribbed shim 2 - 801,804,90x.x1 left ribbed shim 1 - 801,806,39x.x1 vend cam, blue 1 - 801,806,40x.x1 adjustable cam, gold

1 - 324,000,20x.x3 can/bottle chute assembly (1 per vender)

Cam setting #1 or 2 notches. Rear spacer set in hole #7.

Remove can retainers (triangles) from oscillator.

SET DISCHARGE MEMBER AND CLOSURE STRIP FOR BOTTLES.

Narrow Column Set-Up

Not Applicable.

16 oz. "All Sport" Plastic Bottle (United States) (In model 501T)

Wide Column Set-Up 2 deep

2 - 801.901.86x.x1 flat black shim (1 each side)

1 - 801,806,41x.x1 vend cam, green 1 - 801,806,40x.x1 adjustable cam, gold

Cam setting #1 or 4 notches. Rear spacer set in hole #21.

Load product cap to heel in wide columns.

Narrow Column Set-Up 2 deep

1 - 801,201,22x.x1 rotor, wide 1 - 497,070,26x.x3 bottle shim, right 1 - 361,010,10x.x3 rod & spring assembly

2 - 474.040.06x.x3 shim back (2 per right side in front of bottle shim)

Place rod in hole "A" rear and hole "B" front of rotor.

Cam setting #5 or 2 notches.

Rear spacer set in hole #21.

Load product cap to heel in narrow columns.

20 oz. All Sport Plastic Bottle (United States) (In all T-models)

Wide Column Set-Up

2 - 801,901,86x.x1 flat shim (1 each side) 1 - 801,806,39x.x1 vend cam, blue 1 - 801,806,40x.x1 adjustable cam, gold

Cam setting #1 or 2 notches. Rear spacer set in hole #6.

SET DISCHARGE MEMBER AND CLOSURE STRIP FOR BOTTLES.

Narrow Column Set-Up

No shims required.

1 - 801,201,22x.x1 rotor, wide

Cam setting #4 or 1 notch. Rear spacer set in hole #6.

20 oz. Aquafina "Wide Mouth" PET Bottle (United States) (In models 501 & 630)

20 oz. Pepsi Quick Slam "Wide Mouth" PET Bottle (United States) (In models 501, 522, 600, & 630)

Wide Column Set-Up 1 deep

1 - 801,804,89x.x1 right ribbed shim 1 - 801,804,90x.x1 left ribbed shim 1 - 801,806,39x.x1 vend cam, blue 1 - 801,806,40x.x1 adjustable cam, gold

Cam setting #1 or 2 notches. Rear spacer set in hole #7.

Narrow Column Set-Up 1 deep

1 - 801,201,22x.x1 rotor, wide

1 - 324,000,20x.x3 can/bottle chute assembly (1 per vender)

Cam setting #4 or 1 notch. Rear spacer set in hole #7.

SET DISCHARGE MEMBER AND CLOSURE STRIP FOR BOTTLES.

16 oz. Balsams Spring Water Bottle (United States) (In model 501T)

Wide Column Set-Up 2 deep

2 - 801,901,86x.x1 flat shim, T-model (1 each side)

2 - 801,804,89x.x1 right ribbed shim 2 - 801,804,90x.x1 left ribbed shim 1 - 801,806,41x.x1 vend cam, green 1 - 801,806,40x.x1 adjustable cam, gold

Cam setting #1 or 4 notches. Rear spacer set in hole #23.

Narrow Column Set-Up 2 deep

1 - 801,201,22x.x1 rotor, wide 1 - 361,010,11x.x3 formed shim, right

1 - 361,010,08x.x3 bubble shim, right (install close to column wall)

Cam setting #3 or 2 notches. Rear spacer set in hole #23.

SET DISCHARGE MEMBER AND CLOSURE STRIP FOR BOTTLES.

12 oz Castle Springs Water Plastic Bottle (In all T-models)

12 oz Poland Spring Water Plastic Bottle (In all T-models)

Wide Column Set-Up
DO NOT VEND

12 oz Castle Springs Water Plastic Bottle (In all T-models) 12 oz Poland Spring Water Plastic Bottle (In all T-models)

Continued

Narrow Column Set-Up 2 deep

1 - 801,201,22x.x1 rotor, wide

1 - 497,070,13x.x3 can stop shim, right 1 - 361,010,10x.x3 rod & spring assembly

Place rod in hole "A" of rotor. Cam setting #3 or 2 notches. Rear spacer set in hole #21.

16 oz. PET Coca-Cola Bottle (United States) (In models 501, 522, & 600)

Wide Column Set-Up 2 deep

2 - 801,901,86x.x1 flat shim, T-model (1 each side)

1 - 801,806,41x.x1 vend cam, green 1 - 801,806,40x.x1 adjustable cam, gold

Cam setting #1 or 4 notches. Rear spacer set in hole #21.

Narrow Column Set-Up 2 deep

1 - 801,201,22x.x1 rotor, wide 1 - 497,070,26x.x3 bottle shim, right

Cam setting #5 or 2 notches. Rear spacer set in hole #21.

SET DISCHARGE MEMBER AND CLOSURE STRIP FOR BOTTLES.

20 oz. Coca-Cola "Contour" Plastic Bottle (United States) (In models 501T & 522T)

20 oz. Sprite Plastic Bottle (United States) (In all T-models)

20 oz. PET Surge Bottle (United States) (In all T-models)

Wide Column Set-Up 2 deep

1 - 324,010,15x.x3 bottle neck support (1 per column)

1 - 324,010,16x.x3 bottle neck support retainer (1 per column)

1 - 801,806,99x.x1 vend cam, white

2 - 900,301,55x.x1 #8-18x½ screw (2 per bottle neck support)

1 - 328,070,30x.x3 • ultimate depth rear spacer (501 & 522) (1 per wide column)

1 - 324,070,60x.x3 • ultimate depth rear spacer (600 & 630) (1 per wide column)

2 - 900,301,50x.x1 #8-18x½ (2 per rear spacer)

1 - 498,010,11x.x3 mounting strap (columns 1 & 2 of 501 & 600)

1 - 498,010,12x.x3 mounting strap (column 3 of 501 & 600)

4 - 900,301,55x.x1 #8-18x½ screw (2 per strap)

1 - 432,070,27x.x3 large product sold-out paddle 1 - see list sold-out switch assembly

804,100,68x.x1 Non SII & SIID

804,100,75x.x1 SII & SIID

1 - S001.X installation instructions (522T's) 1 - S003.X installation instructions (501T's)

Cam setting not applicable.

Rear spacer setting not applicable.

Load product cap to cap with rear bottle's cap on top of front bottle.

• Ultimate depth rear spacers are needed on venders built without backing plate.

Narrow Column Set-Up 1 deep

1 - 801,201,22x.x1 rotor, wide

1 - 361,010,07x.x3 flat shim, right side

1 - 324,000,20x.x3 can/bottle chute assembly (1 per vender for Coke bottle only)

Cam setting #4 or 1 notch. Rear spacer set in hole #8.

1 Liter PET Sprite Straight Wall (United States) (In models 630T, 600T, and 522T)

Wide Column Set-Up 1 deep

1 - 801,201,48x.x1large product oscillator 1 - 801,806,39x.x1vend cam, blue 1 - 801,806,40x.x1adjustable cam, gold w/a shim left, large product 1 - 236,070,80x.x3w/a shim right, large product 1 - 236,070,90x.x3rear spacer support 1 - 801,304,08x.x11 - 432,070,27x.x3large product sold-out paddle extended discharge member (1 per vender) 1 – see list below 491,051,70x.x4 for wide Coke Circular and Generic Circular Venders 491.051.90x.x4 for Full Length Sign & Display Venders

1 - 324,000,20x.x3 can/bottle chute assy.

Note: 1. Must use rear spacer built on run 6195 or after, or remove 1/4" from bottom of rear spacer.

- 2. Must use delivery port built on run 6166 or after, or modify delivery port accordingly.
- 3. Remove metal closure strip from delivery port.

Cam setting #1 or 2 notches.

Rear spacer set in hole #9.

Rear spacer support set in holes #10 and #11 at bottom.

Narrow Column Set-Up

WILL NOT VEND.

1 Liter PET Contour Coke Bottle (United States) (In model 522T & 630T)

Wide Column Set-Up 1 deep

1 - 234,070,12x.x3 tie strip, front 7 - 901,100,52x.x1 1/8" pop rivet large product oscillator 1 - 801,201,48x.x1 1 - 801,806,39x.x1 vend cam, blue 1 - 801,806,40x.x1 adjustable cam, gold 1 - 236,070,80x.x3 w/a shim left, large product w/a shim right, large product 1 - 236.070.90x.x3 1 - 801,304,08x.x1 rear spacer support 1 - 432,070,27x.x3 large product sold-out paddle 1 - see list below extended discharge member (1 per vender) 491,051,70x.x4 for wide Coke Circular & Generic Circular venders for Full Length Sign & Display venders 491,051,90x.x4 1 - 324,000,20x.x3 can/bottle chute assembly

Note: 1.) Must use rear spacer built on run 6195 or after, or remove 1/4" from bottom of rear spacer.

- 2.) Must use delivery port built on run 6166 or after, or modify delivery port accordingly.
- 3.) Remove metal closure strip from delivery port.

Cam setting #1 or 2 notches.

Rear spacer set in hole #11.

Rear spacer support set in holes #12 & #13 at the bottom.

Narrow Column Set-Up

NOT APPLICABLE

20 oz. Coca-Cola Straight Wall Plastic Bottle Five Section Bottom (United States) (In all T-models) 20 oz. Pepsi-Cola Plastic Five Section Bottom (United States) (In all T-models)

Wide Column Set-Up 2 deep

No shims required.

1 - 801,806,99x.x1 vend cam, white (1 per column)
1 - 324,010,15x.x3 bottle neck support (1 per column)
1 - 324,010,16x.x3 bottle neck support retainer
2 - 900,301,55x.x1 #8-32x½ screw (2 per column)

1 - 324,000,20x.x3 can/bottle chute assembly (1 per vender)

Cam setting not applicable. Rear spacer set in hole #23.

Load product cap to cap with rear bottle's cap on top of front bottle.

Narrow Column Set-Up 1 deep

No shims required.

1 - 801,201,22x.x1 rotor, wide

Cam setting #4 or 1 notch.

Rear spacer set in hole #5 (Pepsi bottle). Rear spacer set in hole #8 (Coke bottle).

SET DISCHARGE MEMBER AND CLOSURE STRIP FOR BOTTLES.

16.9 oz. Poland Spring Water Plastic Bottle (United States) (In model 600T)

16 oz. Crystal Light Plastic Bottle (United States) (In model 501T)

16.9 oz. LaCroix Plastic Bottle (United States) (In model 501)

Wide Column Set-Up 1 deep

2 - 801,901,86x.x1 flat shim (1 each side)
2 - 801,804,89x.x1 right ribbed shim
2 - 801,804,90x.x1 left ribbed shim
1 - 801,806,39x.x1 vend cam, blue
1 - 801,806,40x.x1 adjustable cam, gold

Cam setting #1 or 2 notches. Rear spacer set in hole #5.

Narrow Column Set-Up 1 deep

1 - 801,201,23x.x1 rotor, narrow

Cam setting #4 or 1 notch. Rear spacer set in hole #5.

```
16.9 oz. Zephyrhills Water Bottle (United States) (In models 501 & 522)
```

16.9 oz. Ice Mountain Water Bottle (United States) (In model 522)

16.9 oz. Arrowhead Water Bottle (United States) (In models 501 & 522)

16.9 oz. Calistoga Water Bottle (United States) (In models 501 & 522)

16.9 oz. Ozarka Water Bottle (United States) (In models 501 & 522)

16.9 oz. Poland Springs Water Bottle (United States) (In all T-models)

16.9 oz. Deer Park Spring Water Plastic Bottle (United States) (In models 501 & 630)

Wide Column Set-Up 2 deep

2 - 236,010,09x.x3 flat metal shim (1 each side close to wall)
8 - 474,040,06x.x3 shim back (4 each side next to flat metal shim)
1 - 801,804,89x.x1 right ribbed shim (close to bottle)
1 - 801,804,90x.x1 left ribbed shim (close to bottle)

1 - 801,806,99x.x1 vend cam, white 1 - 324,010,15x.x3 bottle neck support

1 - 324,010,16x.x3 bottle neck support retainer 2 - 900,301,55x.x1 #8-18x1/2 screw (2 per retainer) 1 - 324,000,40x.x3 can chute with extensions (1 per vender)

Cam setting not applicable.

Rear spacer set in hole #23.

Load product cap to cap with rear bottle's cap on top of front bottle.

SET DISCHARGE MEMBER AND CLOSURE STRIP FOR BOTTLES.

Narrow Column Set-Up 1 deep

No shims required.

1 - 801,201,23x.x1 rotor, narrow

Cam setting #4 or 1 notch. Rear spacer set in hole #5.

20 oz. PET Dr. Pepper Angle (Proprietary) Bottle (United States) (In all T-models)

Wide Column Set-Up 2 deep

1 - 801,806,99x.x1 vend cam, white 1 - 324,010,15x.x3 bottle neck support

1 - 324,010,60x.x3 bottle neck support retainer 2 - 900,301,55x.x1 #8-18x½ screw (2 per retainer)

1 - 324,000,20x.x3 20 oz. bottle chute assembly (1 per vender)

Cam setting not applicable. Rear spacer set in hole #23.

Load product cap to cap with rear bottle's cap on top of front bottle.

SET DISCHARGE MEMBER AND CLOSURE STRIP FOR BOTTLES.

Narrow Column Set-Up

Not released at time of print.

20 oz. Mistic "Sport" PET Bottle (United States) (In model 501T)

Wide Column Set-Up 1 deep

2 - 801,804,89x.x1 right ribbed shim 2 - 801,804,90x.x1 left ribbed shim 1 - 801,806,39x.x1 vend cam, blue 1 - 801,806,40x.x1 adjustable cam, gold

1 - 324,000,20x.x3 can/bottle chute assembly (1 per vender)

Cam setting #1 or 2 notches. Rear spacer set in hole #8.

SET DISCHARGE MEMBER AND CLOSURE STRIP FOR BOTTLES.

Narrow Column Set-Up

DO NOT VEND.

20 oz Dr. Pepper (4 Section Bottom)

20 oz Plastic Bottle (Series 90 T-Models only)

20 oz PET Mt. Shasta (5 Section Bottom)

Wide Column Set-Up 2 deep

1 - 324,010,15x.x3 bottle neck support (1 per column) 1 - 324,010,16x.x3 bottle neck support retainer

2 - 900,301,55x.x1 #8-32x½ sems screw (2 per column)
1 - 801,806,99x.x1 vend cam, white (1 per column)
1 - 324,000,20x.x3 can/bottle chute assembly (1 per vender)

Cam setting not applicable. Rear spacer set in hole #23.

Load product cap to cap with rear bottle's cap on top of front bottle.

Narrow Column Set-Up 1 deep

1 - 801,201,22x.x1 rotor, wide

No shims required.

Cam setting #4 or 1 notch.

Rear spacer set in hole #5 (Mt. Shasta and Plastic Bottles).

Rear spacer set in hole #6 (Dr. Pepper).

SET DISCHARGE MEMBER AND CLOSURE STRIP FOR BOTTLES.

16.9 Evian Water Plastic Bottle (United States) (In model 501T)

Wide Column Set-Up

WILL NOT VEND

Narrow Column Set-Up 1 deep

1 - 474,040,06x.x3 shim back, right
2 - 361,010,10x.x3 rod & spring assembly
1 - 901,901,95x.x1 yellow tubing, long
1 - 901,902,59x.x1 yellow tubing, short
1 - 901,902,00x.x1 red tubing, long
1 - 901,902,60x.x1 red tubing, short
1 - 801,201,22x.x1 rotor, wide

Place one rod with long & short red tubing in hole "B" of rotor.

Place one rod with long & short yellow tubing in hole "A" of rotor.

Cam setting #4 or 1 notch.

Rear spacer set in hole #7.

Remove can retainers (triangles) from oscillator.

SET DISCHARGE MEMBER AND CLOSURE STRIP FOR BOTTLES.

20 oz. PET Gatorade Bottle (United States) (In model 501T & 600T)

Wide Column Set-Up 2 deep

1 - 497,074,00x.x3 • 72" rear spacer assy., maximum depth (Bottom hooks to hanger rod.) • 79" rear spacer assy., maximum depth (Bottom hooks to hanger rod.)

1 - 801,806,99x.x1 vend cam, white

2 - 801,901,86x.x1 flat black shim (1 each side)

1 - 324,000,20x.x3 can & bottle chute assembly (1 per vender)

Cam setting not applicable.

Rear spacer set in hole #23 at top and behind hanger rod at bottom.

Narrow Columns Set-Up 1 deep

1 - 801,201,22x.x1 rotor, wide

Cam setting #4 or 1 notch.

16 oz. PET Glen Falls Water Bottle (United States) (In model 501T)

Wide Column Set-Up 1 deep

2 - 801,804,90x.x1 left ribbed shim 2 - 801,804,89x.x1 right ribbed shim

2 - 801,901,86x.x1 flat shim, T-model (1 each side)

1 - 801,806,39x.x1 vend cam, blue 1 - 801,806,40x.x1 adjustable cam, gold

Cam setting #1 or 2 notches. Rear spacer set in hole #6.

Remove can retainer (triangle) from oscillator.

Narrow Column Set-Up 1 deep

1 - 801,201,22x.x1 rotor, wide

1 - 361,010,07x.x3 flat metal shim, right 2 - 361,010,10x.x3 rod and spring assembly 1 - 901,901,95x.x1 yellow tubing, long 1 - 901,902,00x.x1 red tubing, long

Place one rod with yellow tubing in hole "A" of rotor.

Place one rod with red tubing in hole "B" of rotor.

Cam setting #4 or 1 notch. Rear spacer set in hole #6.

SET DISCHARGE MEMBER AND CLOSURE STRIP FOR BOTTLES.

16.9 oz. PET Hinkley & Schmitt Straight Wall Bottle (United States) (In models 501 & 600)

Wide Column Set-Up 1 deep

2 - 801,901,86x.x1 flat black shim (1 each side close to wall)

2 - 801,804,90x.x1 left ribbed shim 2 - 801,804,89x.x1 right ribbed shim 1 - 801,806,39x.x1 vending cam, blue 1 - 801,806,40x.x1 adjustable cam, gold

Cam setting #1 or 2 notches. Rear spacer set in hole #5.

SET DISCHARGE MEMBER AND CLOSURE STRIP FOR BOTTLES.

Narrow Column Set-Up 1 deep

No shims required.

1 - 801,201,23x.x1 rotor, narrow

Cam setting #4 or 1 notch. Rear spacer set in hole #5.

12 oz. Mountain Valley Spring Water Plastic Bottle (United States) (In model 501T)

Wide Column Set-Up

DO NOT VEND.

Narrow Column Set-Up 2 deep

1 - 497,070,26x.x3 bottle shim, right 1 - 801,201,23x.x1 rotor, narrow

Cam setting #3 or 2 notches. Rear spacer set in hole #22.

16.9 oz. Mountain Valley Spring Water Plastic Bottle (United States) (In models 501 & 630)

Wide Column Set-Up 2 deep

2 - 236,010,09x.x3 flat metal shim (1 each side close to wall) 6 - 474,040,06x.x3 shim back (3 each side next to flat metal shim)

1 - 801,804,89x.x1 right ribbed shim (close to bottle) 1 - 801,804,90x.x1 left ribbed shim (close to bottle)

1 - 801,806,99x.x1 vend cam, white 1 - 324,010,15x.x3 bottle neck support 1 - 324,010,16x.x3 bottle neck support retainer

2 - 900,301,55x.x1 #8-18x1/2 screw (2 per retainer)

1 - 324,000,40x.x3 can chute with extensions (1 per vender)

Cam setting not applicable. Rear spacer set in hole #23.

Load product cap to cap with rear bottle's cap on top of front bottle.

SET DISCHARGE MEMBER AND CLOSURE STRIP FOR BOTTLES.

Narrow Column Set-Up 1 deep

No shims required.

1 - 801,201,23x.x1 rotor, narrow

Cam setting #4 or 1 notch. Rear spacer set in hole #5.

16 oz Pepsi "PET" Plastic Bottle (Bennettsville, South Carolina) (In all T-models)

Wide Column Set-Up 2 deep

No shims required.

2 - 498,010,05x.x3 chute liner extension (used prior to 6181)

1 - 801,806,41x.x1 vend cam, green 1 - 801,806,40x.x1 adjustable cam, gold

Cam setting #1 or 4 notches. Rear spacer set in hole #20.

Narrow Column Set-Up 2 deep

1 - 801,201,22x.x1 rotor, wide 1 - 497,070,26x.x3 bottle shim, right

Cam setting #5 or 2 notches. Rear spacer set in hole #20.

SET DISCHARGE MEMBER AND CLOSURE STRIP FOR BOTTLES.

16 oz PET Pepsi Plastic Bottle (Lewiston, Idaho) (In model 501T)

Wide Column Set-Up 2 deep

1 - 498,010,05x.x3 chute liner extension (used prior to 6181)

1 - 801,806,41x.x1 vend cam, green 1 - 801,806,40x.x1 adjustable cam, gold

No shims required.

Cam setting #1 or 4 notches. Rear spacer set in hole #20.

Narrow Column Set-Up 2 deep

1 - 801,201,22x.x1 rotor, wide 1 - 497,070,26x.x3 bottle shim, right

Cam setting #5 or 2 notches. Rear spacer set in hole #20.

16 oz Pepsi Plastic Bottle (Washington State) (In all T-models)

Wide Column Set-Up 2 deep

4 - 361,010,07x.x3 flat metal shim (2 each side)

1 - 801,806,04x.x1 vend cam, green adjustable cam, gold 1 - 801,806,40x.x1

chute liner extension (used prior to 6181) 2 - 498,010,05x.x3

Cam setting #1 or 4 notches. Rear spacer set in hole #22.

Narrow Column Set-Up 2 deep

1 - 497,070,26x.x3 bottle shim, right 1 - 801,201,22x.x1 rotor, wide

Cam setting #5 or 2 notches. Rear spacer set in hole #22.

SET DISCHARGE MEMBER AND CLOSURE STRIP FOR BOTTLES.

20 oz PET Pepsi "Fast Break" & "Quick Slam" Plastic Bottle (United States) (In all T-models)

Wide Column Set-Up 2 deep

1 - 801,806,99x.x1 vend cam, white (1 per column)

1 - 328,070,30x.x3 *ultimate depth rear spacer (501 and 522)

*ultimate depth rear spacer (600) 1 - 324.070.60x.x3

#8-18x1/2 screw (2 per rear spacer) 2 - 900,301,50x.x1

1 - 432,070,27x.x3 large product sold-out paddle sold out switch assembly

1 -

804,100,68x.x1 non SII & SIID

804,100,75x.x1 SII & SIID

1 - 324.010.15x.x3 bottle neck support (1 per column)

1 - 324,010,16x.x3 bottle neck support retainer

2 - 901,301,55x.x1 #8-18x1/2 screw (2 per bottle neck support) mounting strap (columns 1 and 2 of 501 & 600) 1 - 498,010,11x.x3

1 - 498,010,12x.x3 mounting strap (column 3 of 501 & 600)

#8-18x1/2 screw (2 per strap) 4 - 900,301,55x.x1

Cam setting not applicable.

Rear spacer setting not applicable.

Load product cap to cap with rear bottles cap on top of front bottle.

SET DISCHARGE MEMBER AND CLOSURE STRIP FOR BOTTLES.

* Ultimate depth rear spacers are needed on venders built without backing plate.

Narrow Column Set-Up 1 deep

1 - 361.010.07x.x3 flat shim, right 1 - 801,201,22x.x1 rotor, wide

1 - 324,000,20x.x3 can/bottle chute assembly (1 per vender)

Cam setting #4 or 1 notch. Rear spacer set in hole #8.

20 oz. PET Pepsi "Fast Break" Bottle (Birmingham, AL) (In model 522T)

Wide Column Set-Up 1 deep

2 - 801,804,89x.x1 right ribbed shim 2 - 801,804,90x.x1 left ribbed shim 1 - 801,806,39x.x1 vend cam, blue 1 - 801,806,40x.x1 adjustable cam, gold

can/bottle chute assembly (1 per vender) 1 - 324,000,20x.x3

Cam setting #1 or 2 notches. Rear spacer set in hole #8.

Narrow Column Set-Up

Not Applicable.

20 oz. PET Nestea "Straight Wall" Bottle (United States) (In all T-models) 20 oz. PET Pepsi (3 section bottom) (Goldsboro, NC) (In all T-models)

Wide Column Set-Up 2 deep

1 - 801,806,99x.x1 vend cam, white 1 - 324,010,15x.x3 bottle neck support 1 - 324,010,16x.x3 bottle neck support retainer 2 - 900,301,55x.x1 #8-18x1/2 screw (2 per retainer) 1 - 324,000,20x.x3 can/bottle chute assembly (1 per vender)

Cam setting not applicable. Rear spacer set in hole #23.

SET DISCHARGE MEMBER AND CLOSURE STRIP FOR BOTTLES.

Narrow Column Set-Up 1 deep

No shims required.

1 - 801,201,22x.x1 rotor, wide

Cam setting #4 or 1 notch. Rear spacer set in hole #5.

1 Liter PET Pepsi "Wide Mouth Big Slam" (United States) (In models 522T & 630T)

Wide Column Set-Up 1 deep

1 - 234.070.12x.x3 tie strip, front 7 - 901,100,52x.x1 1/8" pop rivet large product oscillator 1 - 801,201,48x.x1 1 - 801,806,39x.x1 vend cam, blue 1 - 801,806,40x.x1 adjustable cam, gold w/a shim left, large product 1 - 236,070,80x.x3 1 - 236,070,90x.x3 w/a shim right, large product rear spacer support 1 - 801,304,08x.x1 1 - 432,070,27x.x3 large product sold-out paddle 1 - see list below extended discharge member (1 per vender) for wide Pepsi Circular & Generic Circular venders 491,051,70x.x4 for Full Length Sign & Display venders 491,051,90x.x4 1 - 324,000,20x.x3 can/bottle chute assembly

Note: 1.) Must use rear spacer built on run 6195 or after, or remove 1/4" from bottom of rear spacer.

- 2.) Must use delivery port built on run 6166 or after, or modify delivery port accordingly.
- 3.) Remove metal closure strip from delivery port.

Cam setting #1 or 2 notches.

Rear spacer set in hole #11.

Rear spacer support set in holes #12 & #13 at the bottom.

Narrow Column Set-Up

NOT APPLICABLE

490 ml Poland Spring Water Plastic Bottle (In all T-models)

Wide Column Set-Up

DO NOT VEND

Narrow Column Set-Up 1 deep

No shims.

1 - 801,201,22x.x1 rotor, wide

2 - 361,010,10x.x3 rod & spring assembly 1 - 901,902,00x.x1 red tubing, long 1 - 901,901,95x.x1 yellow tubing, long

Place one rod with yellow tubing in hole "A" of rotor.

Place one rod with red tubing in hole "B" of rotor.

Cam setting #4 or 1 notch. Rear spacer set in hole #15.

SET DISCHARGE MEMBER AND CLOSURE STRIP FOR BOTTLES.

20 oz. PowerAde Plastic Bottle (United States) (In T-models)

Wide Column Set-Up 2 deep

Cam setting not applicable.

Rear spacer set in hole #23 top and bottom hooks behind hanger rod.

• Maximum depth rear spacers are needed on venders built without backing plate.

Narrow Column Set-Up 1 deep

1 - 801,201,22x.x1 rotor, wide

Cam setting #4 or 1 notch. Rear spacer set in hole #4.

SET DISCHARGE MEMBER AND CLOSURE STRIP FOR BOTTLES.

16.9 oz. Vermont Pure Water Plastic Bottle (United States) (In models 501 & 600T)

16.9 oz. Zephyrhills Water Bottle (United States) (In models 501 & 600T)

16.9 oz. Castle Spring Water Plastic Bottle (United States) (In models 501 & 600)

Wide Column Set-Up 1 deep

2 - 801,804,90x.x1 left ribbed shim 2 - 801,804,89x.x1 right ribbed shim

2 - 801,901,86x.x1 flat black shim (1 each side)

1 - 801,806,39x.x1 vend cam, blue 1 - 801,806,40x.x1 adjustable cam, gold

Cam setting #1 or 2 notches.

Rear spacer set in hole #6 (Vermont Pure & Zephyrhills).

Rear spacer set in hole #5 (Castle Springs).

Remove can retainers (triangles) from oscillator.

Narrow Column Set-Up 1 deep

No shims required.

1 - 801,201,23x.x1 rotor, narrow

Cam setting #4 or 1 notch.

Rear spacer set in hole #6 (Vermont Pure & Zephyrhills).

Rear spacer set in hole #5 (Castle Springs).

16 oz. PET VeryFine Chillers Bottle (United States) (In Model 501T)

Wide Column Set-Up 2 deep

1 - 801,804,89x.x1 right ribbed shim 1 - 801,804,90x.x1 left ribbed shim 1 - 801,806,41x.x1 vend cam, green 1 - 801,806,40x.x1 adjustable cam, gold

Cam setting #1 or 4 notches. Rear spacer set in hole #21.

Narrow Column Set-Up 2 deep

1 – 497,070,26x.x3
1 – 609,072,30x.x3
1 – 801,201,23x.x1
1 – 801,201,23x.x1
1 – 361,010,10x.x3

16 oz. bottle shim, right bottle divider assy.

bottle divider assy.

rotor, narrow

rod & spring assembly

Place rod in hole "C" of rotor. Cam setting #2 or 2 notches.

Rear spacer set in hole #21.

SET DISCHARGE MEMBER AND CLOSURE STRIP FOR BOTTLES.

20 oz. PET Pure American Spring Water Bottle (United States) (In all T-Models)

Wide Column Set-Up 2 deep

2 - 801,901,86x.x1 flat black shim (1 each side) 1 - 801,806,99x.x1 vend cam, white

1 - 432,070,27x.x3 large product sold-out paddle 1 - sold-out switch assembly

804,100,68x.x1 Non SII & SIID 804,100,75x.x1 SII & SIID

1 - 324,010,15x.x3 bottle neck support (1 per column)
1 - 324,010,16x.x1 bottle neck support retainer
2 - 901,301,55x.x1 #8-18x½ screw (2 per bottle neck)

Cam setting not applicable. Rear spacer set in hole #23.

Load product cap to cap with rear bottle's cap on top of front bottle.

SET DISCHARGE MEMBER AND CLOSURE STRIP FOR BOTTLES.

Narrow Column Set-Up 1 deep

No shims required.

1 - 801,201,22x.x1 rotor, wide

Cam setting 4 or 1 notch. Rear spacer set in hole #6.

24 oz. PET Zephyrhills Spring Water "Sport Cap" Bottle (United States) (In models 501T & 522T)

Wide Column Set-Up 1 deep

1 - 801,804,89x.x1 right ribbed shim 1 - 801,804,90x.x1 left ribbed shim 1 - 801,806,39x.x1 vend cam, blue 1 - 801,806,40x.x1 adjustable cam, gold

Cam setting #1 or 2 notches. Rear spacer set in hole #10.

Narrow Column Set-Up 1 deep

No shims required.

1 - 801,903,04x.x1 hole plug, rear spacer lower hole

Cam setting #4 or 1 notch. Rear spacer set in hole #10.